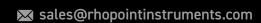




www.rhopointinstruments.com





Manufactured by Rhopoint Instruments in the United Kingdom





Concrete Clarity Meter

- DOI Meter
- Haze Meter
- 20/60° Glossmeter





Quantifying surface quality



The Rhopoint IQ Concrete Clarity Meter measures Reflected Image Quality; it is the only hand held instrument that profiles *how* light is reflected from a surface. Glossmeters are usually used to measure the shininess of a surface but are not sensitive to other effects which reduce appearance quality.

The Rhopoint IQ Concrete Clarity Meter can measure:

Unlike a standard glossmeter the IQ Concrete Clarity Meter has the unique capability of measuring and detecting quality problems caused by microscopic texture in the surface that cause haze and orange-peel effects which lead to poor Distinctness of Image (DOI).

These factors can seriously affect the visual impact and reflective quality of many coated, painted and polished surfaces. By measuring the quality of the reflected image it accurately profiles how light is reflected from a surface.

• 20/60° Gloss
• RSpec
• Reflectance haze

• Reflected Image Quality (RIQ)
• Distinctness of Image (DOI)

• Reflectance haze

• Reflected Image Quality (RIQ)
• Distinctness of Image (DOI)

• Reflectance haze

• Reflected Image Quality (RIQ)
• Distinctness of Image (DOI)

• Reflected Image Quality (RIQ)
• Distinctness of Image (DOI)

• Reflected Image Quality (RIQ)
• Distinctness of Image (DOI)





Distinctness of Image (DOI)

A measure of how clearly a reflected image will appear in a reflective surface and is used to quantify effects such as orange peel and surface waviness.

Orange peel dramatically reduces appearance quality without affecting gloss readings. The Rhopoint IQ Concrete Clarity Meter with DOI measurement can quantify the differences.



Haze is a common problem associated with coatings and polished materials. Surfaces with haze have a "milky" finish with a "shallow" reflected image. This important characteristic is directly measured with the Concrete Clarity Meter.



Images courtesy of Curviello Concrete



Reflectance Haze


An optical effect caused by microscopic texture or residue on a surface.

Visible Symptoms: A milky finish is apparent on the surface with a loss of reflected contrast. Halos and patterns can be seen around reflections of high intensity light sources.

Causes: Resin transfer, lack of refinement, burnish and polishing marks, fine scratches, poor cleanliness/surface residue.







Distinctness of Image (DOI) Gloss

DOI is the sharpness of images of objects produced by reflection at a polished surface, sometimes called image clarity.

Measurement by Image Clarity Meter: The DOI, Image Clarity Value, obtained from this test method, range from 0 to 100 with a value of 100 representing perfect DOI (image clarity).

Haze

Haze is the cloudiness or milky appearance of images of objects produced by reflection in a polished surface.

Measurement by Glossmeter (ASTM D4039): The Haze Index, obtained from this test method, is computed using the numeric difference between the value of specular gloss at 60° and the value of specular gloss at 20°.

Concrete Polishing Council Polished Concrete Appearance Chart* Replaces CPAA finished gloss chart					
Level	Name	Distinctness of Image (DOI) Gloss	Image Clarity Value, %	Level	
1	Flat (Ground)	Images of objects being reflected have a flat appearance.	0-9		
2	Satin (Honed)	Images of objects being reflected have a matte appearance.	10-39		
3	Polished	Images of objects being reflected do not have a sharp and crisp appearance but can be easily identified.	40-69	<10	
4	Highly Polished	Images of objects being reflected have a sharp and crisp appearance as would be seen in a near-mirror like reflection. May require grouting.	70-100		

*Reproduced with the permission of "Concrete Polishing Council of the American Society of Concrete Contractors"

Measurements for Compliance

The Image Clarity Meter and Glossmeter must be calibrated.

The minimum number of tests distributed across the polished surface should be three for areas up to

1000ft² and one additional test for each 1000ft² or fraction thereof. This applies to both the Image Clarity Value and Haze Index.

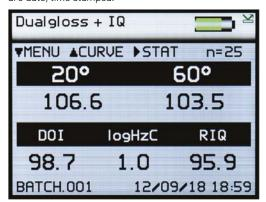
The mean (average) values of the test results should be used to evaluate compliance with the chart.





Features

Simultaneous measurement of all parameters, results are date/time stamped.



Statistics per measured parameter.

Statistics 1	×
♦ STAT GRAPH	n=25
20°	60°
106.6	103.5
Max 107.4	103.5
Min 0.8	1.6
Mean 41.7	60.3
SD 35.3	32.9

Graphical reporting for quick trend analysis.





Easy Batching

User definable batch names and batch sizes for quicker and more efficient reporting.



recognises the device as a drive location which facilitates the quick transfer of files using Windows File Explorer or similar programs.



Direct Data Input via Bluetooth

Instantly transmit measured readings directly to programs such as Microsoft Excel on your computer, tablet or smart phone to greatly simplify the reporting process.

	1	2	3	4	5	6
DATE	02/07/19	02/07/19	02/07/19	02/07/19	02/07/19	02/07/19
TIME	11:16:24	11:16:42	11:17:17	11:17:37	11:17:58	11:18:29
20	10.4	10.4	10.6	10.6	10.6	10.6
60	40.6	40.6	40.3	40.4	40.3	40.3
LogHAZE	222.2	221.9	225.5	225.7	225.5	225.5
DOI	10.4	10.4	9.7	9.7	9.7	9.8
RIQ	6.6	6.5	7.1	7.0	7.2	7.2
Cdiode	227	227	223	223	223	223
Calibrated	02/07/19	02/07/19	02/07/19	02/07/19	02/07/19	02/07/19
Serviced	02/07/19	02/07/19	02/07/19	02/07/19	02/07/19	02/07/19
S/N	1181180	1181180	1181180	1181180	1181180	1181180

Operation

- · Full colour easy to read screen
- Adjustable brightness
- 6 button touch sensitive interface

Construction

- All aluminium construction enclosure, voptics, standard holder
- Integrated calibration holder with in-position detector for error-free calibration





Specifications

Assign values to effects that are visible to the eye

	20° Gloss	
Range	0-100 GU	100-2000 GU
Repeatability	0.2 GU	0.2%
Reproducibility	0.5 GU	0.5%
Resolution 0.1 GU		GU
Measurement Area 6mm x 6.4mm		6.4mm
Standards	ISO 2813 ASTM ASTM D2457 DIN	

	60° Gloss		
Range	0-10 GU	10-100 GU	100-1000 GU
Repeatability	0.1 GU	0.2 GU	0.2%
Reproducibility	0.2 GU	0.5 GU	0.5%
Resolution		0.1 GU	
Measurement Area		6mm x 12mm	
Standards	ISO 281 ASTM D24	3 ASTM D523 457 DIN 67530	ISO 7668 JIS Z 8741

	Haze
Range	0 - 500 Log HU
Repeatability	1 Log HU
Reproducibility	10 Log HU
Resolution	0.1
Measurement Area	6mm x 6.4mm
Standards	ASTM E430 ASTM D4039

	RSpec	DOI	RIQ
Range	0 - 2000 GU	0 - 100 GU	0 - 100 GU
Repeatability	0.2% HU	0.2 HU	0.2 HU
Reproducibility	0.5% HU	0.5 HU	0.5 HU
Resolution	0.1	0.1	0.1
Measurement Area	6mm x 6.4mm	6mm x 6.4mm	6mm x 6.4mm
Standards	Rhopoint	ASTM E430	Rhopoint

Suitable for use by:

- Contractors
- Architects
- Building Owners





Single button push to initiate measurement of all parameters





Specifications

Instrument Information		
Battery Type	Rechargeable lithium ion	
Operation	17+ hours	
Readings per charge	20,000+	
Memory	8MB, 2,000 readings	
Operating Temperature	15°C - 40°C (60°F - 104°F)	
Operating Humidity	Up to 85% (non condensing)	
Commodity Code	9027 5000	

Dimensions & Weights		
Dimensions	140mm (H) x 50mm (W) x 65mm (D)	
Weight	390g	
Packed weight	1.75 kg	
Packed dimensions	360mm (H) x 290mm (W) x 140mm (D)	

Included Accessories		
Certificates	Instrument calibration certificateTile calibration certificate	
Cables	USB data & mains cableWrist strap	
USB Containing:	 Instruction manual Bluetooth data app Example Excel spreadsheets Novo-Gloss Multi Gauge software Instructional videos 	
Calibration tile	High gloss calibration tile with cleaning cloth	
Sample positioning template		
Quick start guide		

Order Code	
Rhopoint IQ Concrete Clarity Meter	A6000-013 CCM

Free extended 2 year warranty: Requires registration at <u>www.rhopointinstruments.com</u> within 28 days of purchase. Without registration, 1 year standard warranty applies.

Free light source warranty: Guaranteed for the life of the instrument.

Calibration and service: Fast and economical service via our global network of accredited calibration and service centres. Please visit www.rhopointinstruments.com for detailed information.

Languages:













Ethically Sustainable

The Rhopoint IQ is made from an all aluminium construction which means it can be recycled at the end of its long life.













We offer two options for you to try out the Concrete Clarity Meter before buying.

- Online demonstration: Online presentation of the Concrete Clarity Meter with your samples measured LIVE on Zoom, Microsoft Teams or Skype. Includes a consultation with an application specialist
- **Factory sample testing:** Send in samples of your material for testing and receive a comprehensive test report

Arrange a demo

Ready to receive a quote?

Click here

Rhopoint Instruments Ltd

Rhopoint House, Enviro 21 Park, Queensway Ave S, St Leonards, TN38 9AG, UK

T: +44 (0)1424 739 622 E: sales@rhopointinstruments.com www.rhopointinstruments.com Rhopoint Americas Inc.

1000 John R Road, Suite 209, Troy, MI, 48083, United States

T: 1.248.850.7171

E: sales@rhopointamericas.com www.rhopointamericas.com

Rhopoint Instruments GmbH

An der Kanzel 2

D-97253 Gaukönigshofen, Deutschland

T: +49 (0)9337 900-4799

E: info@rhopointinstruments.de www.rhopointinstruments.de

